### FAST RECOVERY HIGH VOLTAGE RECTIFIER ASSEMBLY

SCKV30K12F SCKV45K12F SCKV60K12F

January 8, 1998

TEL:805-498-2111 FAX:805-498-3804 WEB:http://www.semtech.com

# HIGH DENSITY, HIGH VOLTAGE, FAST RECOVERY SILICON RECTIFIER ASSEMBLY

# • Low reverse recovery time

- Low reverse leakage currents
- · Low distributed and ground capacitance
- · Corona free design
- · Air or oil environments

# QUICK REFERENCE DATA

•  $V_R = 30kV - 60kV$ 

•  $I_F = 200 \text{mA}$ 

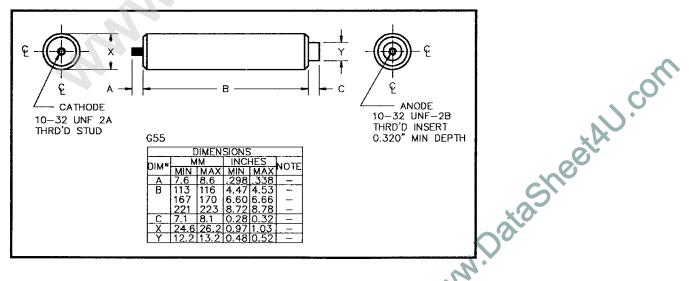
•  $t_{rr} = 300 nS$ 

•  $I_R = 1.0 \mu A$ 

# **ABSOLUTE MAXIMUM RATINGS** (@ 25°C unless otherwise specified)

	Symbol	SCKV30K12F	SCKV45K12F	SCKV60K12F	Unit
Working reverse voltage	V <sub>RWM</sub>	30	45	60	kV
Average forward current in air @ 25°C in oil @ 55°C in forced air 600CFM	I <sub>F</sub> (AV)		200 800 400		mA mA mA
Non-repetitive surge current tp = 8.3mS, @ 25°C	I <sub>FSM</sub>	<b>6</b>	10		Α
Storage temperature range	TSTG	•	55 to +150		°C
Operating temperature range	TOP	4	– -55 to +150–		°C
Body length ±0.030"	dim B	4.53	6.66	8.78	inches

#### **MECHANICAL**





January 8, 1998

## ELECTRICAL CHARACTERISTICS (@ 25°C unless otherwise specified)

	Symbol	SCKV30K12F	SCKV45K12F	SCKV60K12F	Unit
Max. forward voltage drop @ $I_F = 100 \text{mA}$ , $T_j = 25^{\circ}\text{C}$	$V_{\mathrm{F}}$	60	95	125	V
Max. reverse leakage current @ V <sub>RWM</sub> , $T_j = 25^{\circ}$ C @ V <sub>RWM</sub> , $T_j = 100^{\circ}$ C	I <sub>R</sub> I <sub>R</sub>	4	1.0 25		μΑ μΑ
Max. reverse recovery time <sup>1</sup> 0.5A I <sub>F</sub> to 1.0A I <sub>R</sub> . Recovers to 0.25A I <sub>RR</sub> .	t <sub>rr</sub>	<del></del>	300	·····	nS
Max. fusing current $t_p = 8.3 \text{mS}$	I <sup>2</sup> t	4	0.4		A <sup>2</sup> S

<sup>&</sup>lt;sup>1</sup> Measured on discrete devices prior to assembly

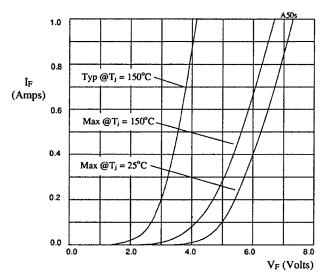
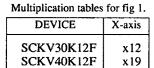


Fig 1. Forward voltage drops as a function of forward current.



SCKV60K12F

x25

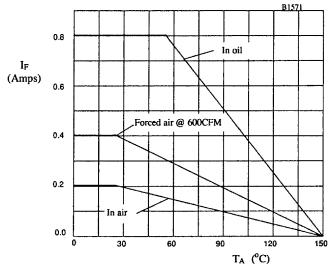


Fig 2. Maximum average forward current against ambient temperature.